

CITY COUNCIL AGENDA March 15, 2021

Members Nikuyah Walker, Mayor Sena Magill, Vice Mayor Heather D. Hill

Michael K. Payne J. Lloyd Snook, III

4:00 p.m. WORK SESSION

Register at www.charlottesville.gov/zoom. Virtual/electronic meeting in accordance with the local ordinance amended and re-enacted February 16, 2021, to ensure continuity of government and prevent the spread of disease. NOTE: Individuals with disabilities who require assistance or special arrangements to participate in the public meeting may call the ADA Coordinator at (434) 970-3182 or submit a request via email to ada@charlottesville.gov. The City of Charlottesville requests that you provide a 48 hour notice so that proper arrangements may be made.

CALL TO ORDER

ROLL CALL

REPORTS

- 1. Report: Monthly Financial Report
- 2. Report: Community Risk Reduction Report
- 3. Report: Open Society Foundation Emma Lazarus Campaign on Cities Grant Final Report

PUBLIC COMMENT

CITY OF CHARLOTTESVILLE, VIRGINIA CITY COUNCIL AGENDA



Agenda Date:	March 15, 2021
Action Required:	No actions required
Presenter:	Hezedean A. Smith, Fire Chief (Intro); Deputy Chief Powers (Presenter)
Staff Contacts:	Deputy Chief Joe Powers
Title:	Charlottesville Fire Department's Community Risk Reduction Initiatives

Background:

In January 2020, the Charlottesville Fire Department expanded its scope to include an intentional focus on Community Risk Reduction or CRR. Based on risk assessments, data, and outcomes, CRR is a wholesale change from traditional fire service practices. Since January, the CRR efforts in Charlottesville gained regional and national attention within the fire service industry. The presentation provides insight regarding the background of CRR and how the department's efforts and realignment are positively impacting the community.

Discussion:

Deputy Chief Powers will discuss the PowerPoint presentation

Alignment with City Council's Vision and Strategic Plan:

This presentation on Community Risk Reduction exemplifies the fire department's efforts to create efficiency in service delivery, match resources with community needs, and understand better the differences with the city's neighborhoods.

Community Engagement:

Community Risk Reduction within the Charlottesville Fire Department focuses on strategic public engagement through community partnerships. The presentation will outline examples of community outcomes achieved through strategic engagement.

Budgetary Impact:

The model of Community Risk Reduction drives efficiency in service delivery and decreases workload. There is no direct fiscal impact or request for additional resources. However, the presentation outlines the measures the Charlottesville Fire Department takes to improve stewardship of city funds. As the department seeks to solidify its approach to a comprehensive CRR process, there may be future needs and support necessary to support execution of the vision.

Recommendation:

N/A

<u>Alternatives</u>: N/A

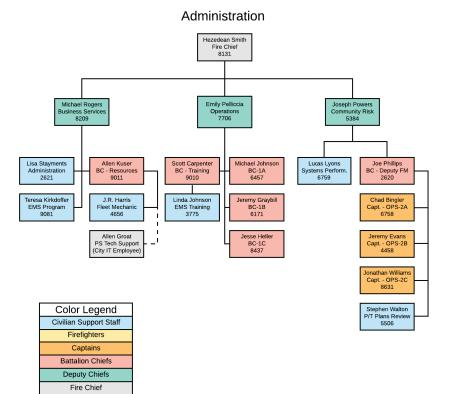
Attachments:

PowerPoint



COMMUNITY RISK REDUCTION Charlottesville Fire Department

ENGREDEPT.



NEIGHBORHOOD RISK ASSESSMENT	PUBLIC INFORMATION OFFICER	STRATEGIC PLAN
PERFORMANCE ANALYSIS	FIRE DEPARTMENT ACCREDITATION	FREQUENT 911 UTILIZERS
FIRE MARSHAL'S OFFICE	ISO RATING	SELF-ASSESSMENT MODEL

WHAT IS COMMUNITY RISK REDUCTION?

COMMUNITY RISK REDUCTION

Fire Prevention Community Risk Reduction

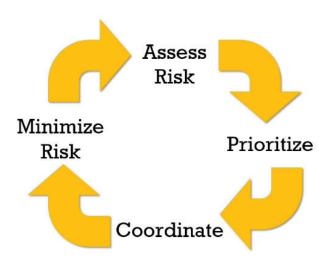
MINDSET CHANGE

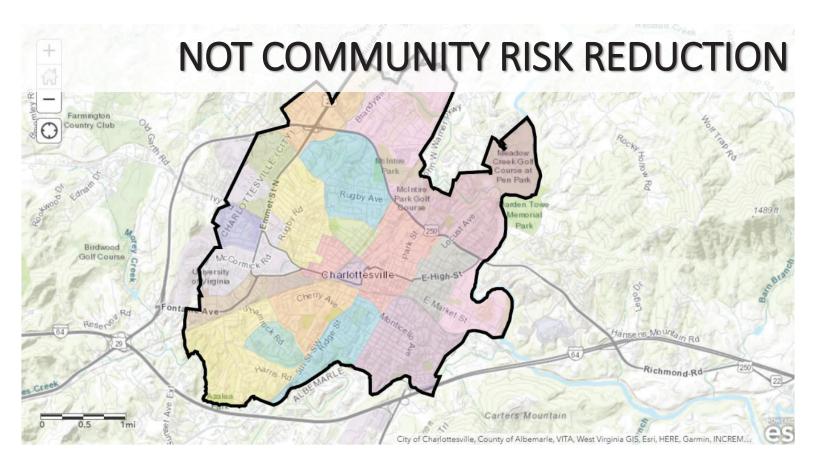
PROCESS vs SECTION

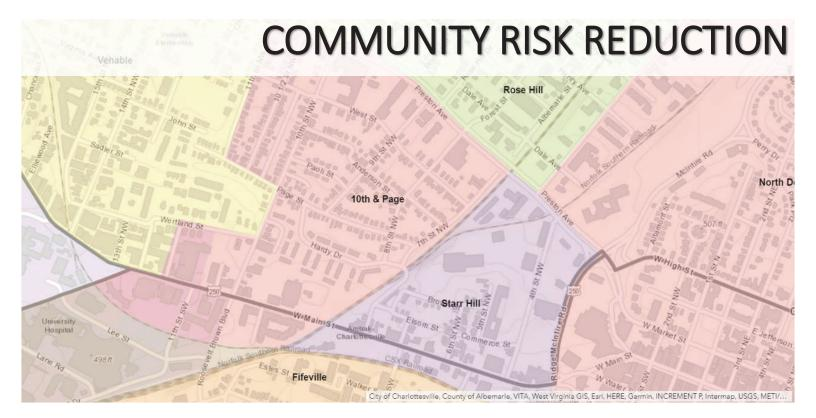
VISION 20/20

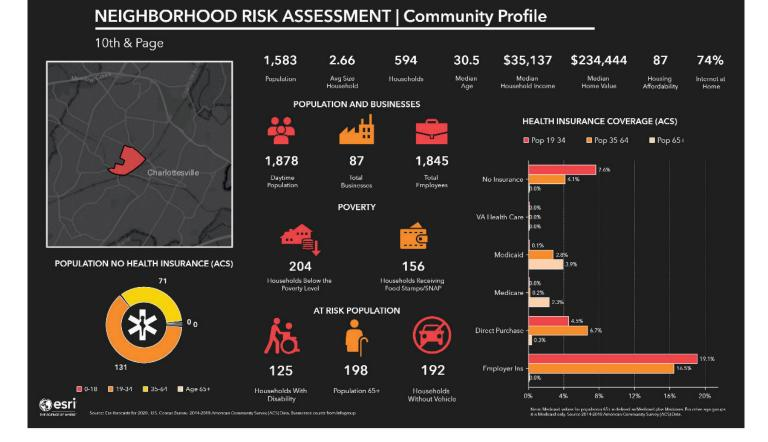
COMMUNITY RISK REDUCTION

Risk Assessment Prioritization Resource Coordination Mitigation Evaluation









LANGUAGE (ACS)	Age 5-17	18-64	Age 65+	Total
English Only	76	836	236	1,148
Spanish & English Well		96		96
Spanish & English Not Well				
Indo-European	0	68	0	68
Indo-European & English Well				
Indo-Furo & English Not Well				
Asian-Pacific Island	60	98	0	158
Asian-Pacific Isl & English Well	60	39	C	99
Asn Pacific Isl & English Not Well				
Other Language	20	46	0	66
Other Language & English Well	20	46		66
Other Lang. & English Not Well				





📕 Under 18 (26.0%) 📃 Age 18 to 64 (62.0%) 📃 Age 65+ (13.0%)

ce: Esri forecasts for 2020 ; U.S. Census Bureau 2014-2018 American Community Survey (ACS) Data, Businesses counts fi

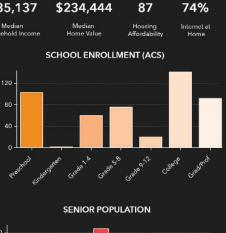
@esri

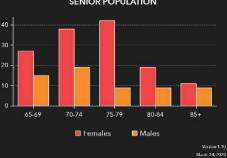


7.6%

Population Age 35-64

Population Age 654





COMMUNITY RISK REDUCTION

Population:

- 10,825: Daytime Pop. Density
 - +295 or 18.6%: Daytime Population Shift
- 9,125: Nighttime Pop. Density

Housing Units:

- 56.3%: Renter Occupied
- 5.6% Vacant

COMMUNITY RISK REDUCTION

KEY PLANNING INDICATORS

- 3rd Lowest Median Household Income (Citywide: \$51,332)
- 2nd Highest Density of Families (5,828/sq. mile)
- Of the 594 Households, 34% are Below the Poverty Level
- 35%: Population without a Smartphone

Incident Response:

- 3rd Highest Structure Fire Risk (0.07/person) Crime:
- Total Crime 47% Above National Average
- Highest Murder Index City-wide
- Personal Crime 76% Above National Average
- Property Crime 42% Above National Average




Example Only

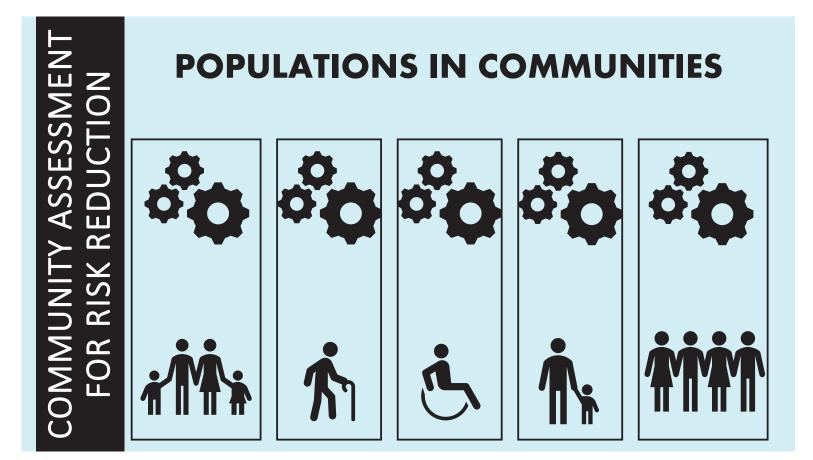


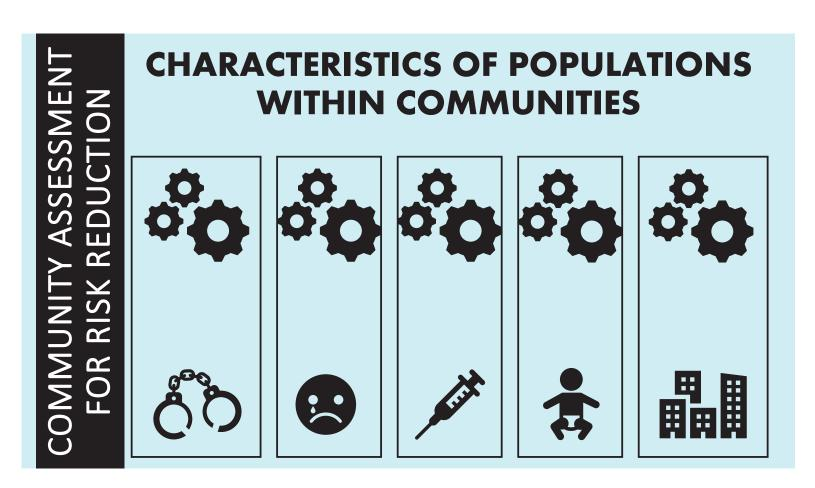
Example Only

COMMUNITY ASSESSMENT FOR RISK REDUCTION

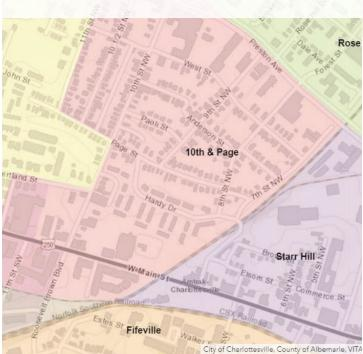
COMMUNITY-LEVEL PROGRAM DEVELOPMENT







COMMUNITY RISK REDUCTION



ENGAGEMENT FOCUS:

- Hands-Only CPR
- Smoke Detectors
- Space Heater Safety
- Pedestrian & Street Crossing

TIMING:

• 11:00 AM - 1:30 PM

DELIVERY:

- Door Knocks
- Direct Mail
- Community Integration

Example Only

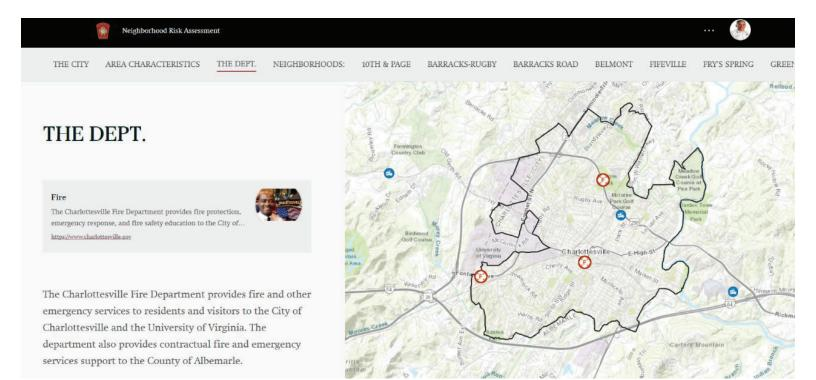


Neighborhood Risk Assessment

The Charlottesville Fire Dept.'s Neighborhood Risk Assessment provides the framework for community-matched service and program delivery.

Joe Powers December 29, 2020

THE CITY AREA CHARACTERISTICS THE DEPT. NEIGHBORHOODS: 10TH & PAGE BARRACKS-RUGBY BARRACKS ROAD BELMONT FIFEVILLE FRY'S SPRING GREEN



Neighborhood Risk Assessment

THE CITY AREA CHARACTERISTICS THE DEPT. NEIGHBORHOODS: 10TH & PAGE BARRACKS-RUGBY

BARRACKS ROAD

BELMONT FIFEVILLE

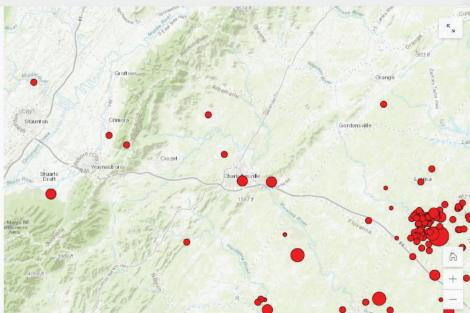
GREEN FRY'S SPRING

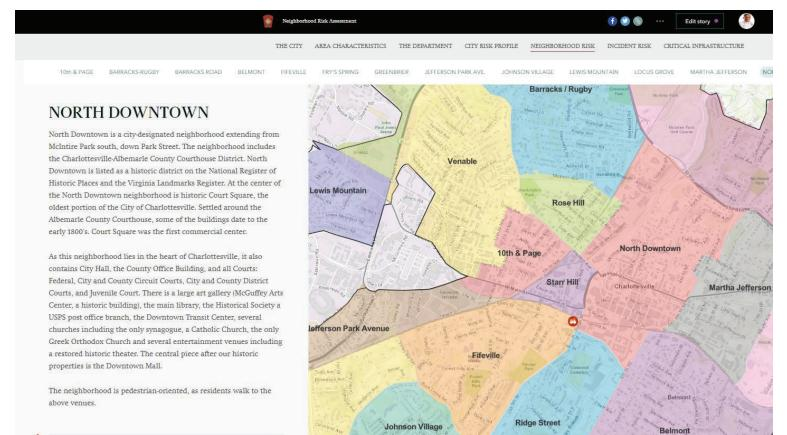
топнацоев наче а 27 регсент спансе от оссштину иг сентгат Virginia. Even though the chance is small, tornadoes are still possible. July is the most active month for tornadoes in Virginia. A total of 22 historical tornado events that were the magnitude of two or greater were recorded in or near Charlottesville between 1950 and 2020.

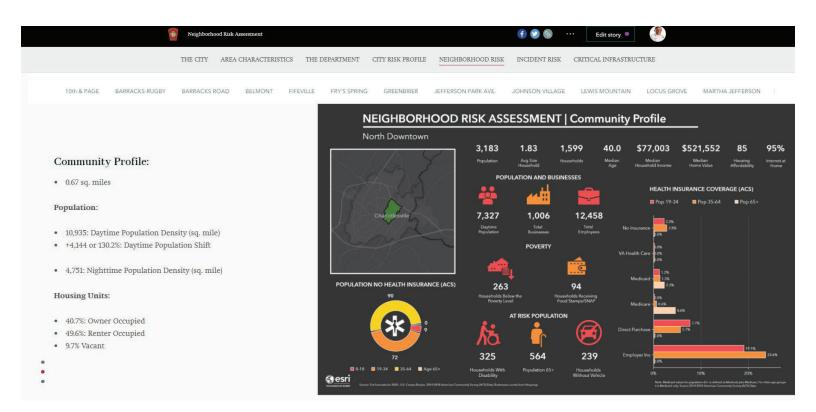
Historical Tornado Data

Earthquakes are rare in the Mid-Atlantic region, but a magnitude 3.2 earthquake occurred just north of Charlottesville in 2001. Nearby Mineral (in Louisa County) was the epicenter of a 5.8-magnitude earthquake on August 23, 2011.

Historical Earthquake Data







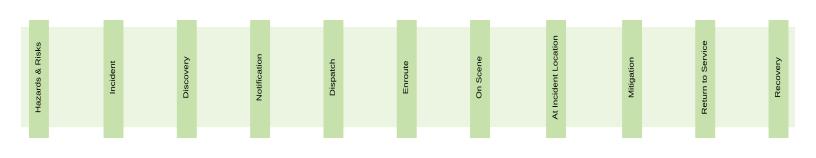
	Neighborhood Risk Ass	essment						f 💟 🔞		Edit story	•			
	THE CITY AREA C	HARACTERISTICS	THE DEPARTMENT	CITY RISK PR	OFILE NE	IGHBORI	HOOD RISK	INCIDENT RI	ISK CRIT	ICAL INFRAS	TRUCTURE			
10th & PAGE BARRACKS-RUGBY	BARRACKS ROAD	BELMONT FIFEV	ILLE FRY'S SPRING	GREENBR	IER JEFF	ERSON P	ARK AVE.	JOHNSON VILL	AGE LI	WIS MOUNTA	IN LOCUS (GROVE MARTH	A JEFFERSON	
• 2nd Highest Density of Vacant H	Homes 332.8 per sq.	mile	LANGUAGE (ACS)	Acc 5.17	18-64 Age 65+	Total	1				PLANNI	NG		
3rd Highest Rate of Vacant Hou	sing Units		English Only		1,943 548			North Downt						
 3rd Highest Daytime Pop. Densi 	ity		English Only		50 7	67								
			Spanish & English Well	10	50 0	60	3,183	1.83	1,599	40.0	\$77,003	\$521,552	85	95
Incident Response Rankings:			Spenish & English Not Well	0	0 7	7	Population	Avg Size Household	Households	Median Age	Median Household Incom	Median 9 Home Value	Housing I Affordability	Interr Ho
			Indo-European Indo-European & English Well	15	99 16 94 16	130 125	POPULATION A	AND POVERTY STA	ATUS (ACS)	Tota		SCHOOL ENROLL	MENT (ACS)	
 2nd: Dispatched Falls 367.2 per 	r sq. mile		Indo-Euro & English Not Well				Population for who	om Poverty Status is D	etermined	3,25	5 1			
• 2nd: Service Calls 60.3 per 1,000			Asian-Pacific Island Asian-Pacific Isl & English Well	0	55 0	55	Sime Income to Poverty Ratio <0.50 190 35 income to Poverty Ratio 0.50 0.99 281 80				_			
• 2nd: Illicit Drug Use 25.5 per 1,000			Aan-Pacific Isl & English Not W					Ratio 1.00-1.24		98 58				
• 2nd: Alcohol Intoxication 877.6 per sq. mile & 184.7 per 1,000		Other Language		69 41	131	Income to Poverty Income to Poverty								
• 2nd: Heat-Related Emergency 23.9 per sq. mile			Other Language & English We Other Lang. & English Not We				Income to Poverty Income to Poverty			30 2,42				
• 2nd: Cooking Fire Incidents 11											هي ا	10 1 1 5th		
• Lower Density of Cooking Fires	3.5 per 1,000		Pi	OPULATION B	SY AGE		POVERTY LEVE	LS (ACS)	Below	Above To	tal Preson	obergener crede . Crede 52	Grebe Colle	
• 3rd: Seizures 58.8 per 1,000 & a	all measures						Total		263	1,448 1,3	11			
• 3rd: Illicit Drug Use 120.9 per s	sq. mile						Married Couple Fa Other Families w/N			501 5i 22 2		SENIOR POPU	LATION	
• 3rd: Vehicle vs. Pedestrian Crasl	hes 8.8 per 1,000			++	++				59 89		10			
• 3rd: Asthma 5.0 per 1,000							Nonfamilies w/Mal		108	254 34 590 64				
3rd: Behavioral Emergencies 3	73.1 per sq. mile										60 T			-
				+-+-	+-+-		NO HEALTH INS	SURANCE COVER	AGE	(ACS) %	Total 40 -			
Considerations:						Population <19 Population Age 19			0.3% 2.2%	9 ²⁰ - 72				
			Under 18 (17.0%)	📕 Age 18 to 64 (6	6.0%) 📕 Age 65+		Population Age 35 Population Age 65			2.8%	90 65-69	70-74 75-79	80-84	854

COMMUNITY RISK REDUCTION Partners in Charlottesville

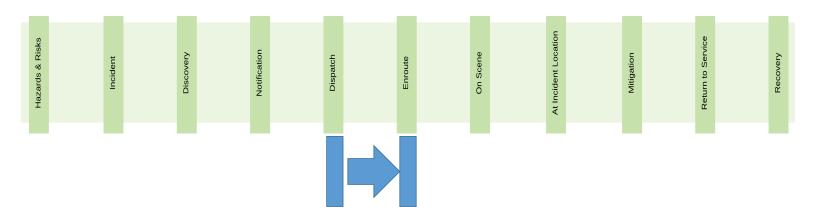




What is Community Risk Reduction?

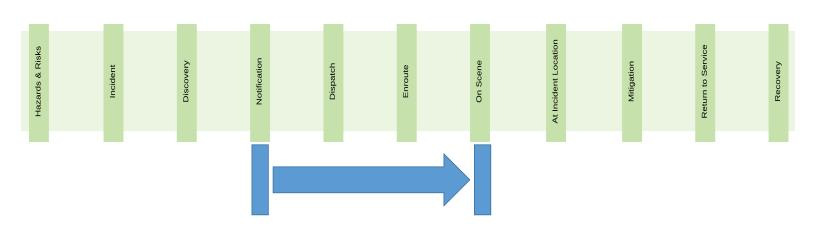


What is Community Risk Reduction?



Page 17 of 22

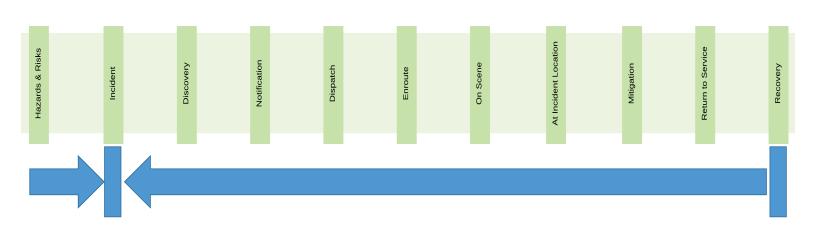
What is Community Risk Reduction?



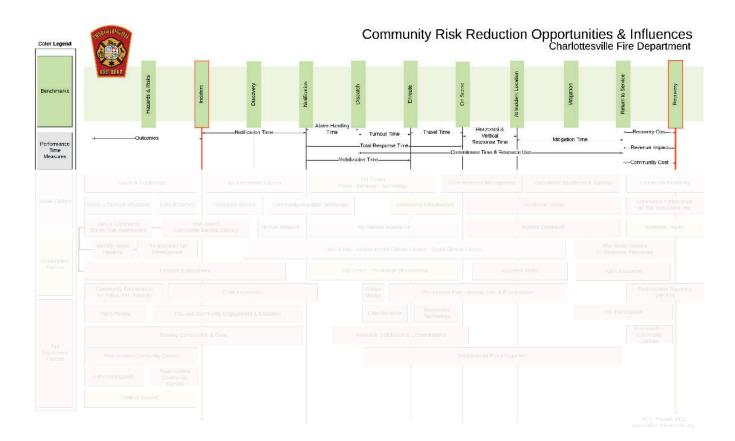
What is Community Risk Reduction?

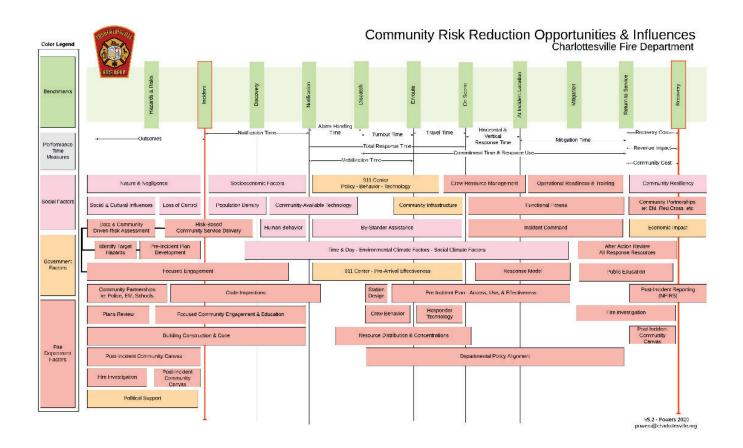


What is Community Risk Reduction?



TWO COMMUNITY BENCHMARKS





Joe Powers Deputy Fire Chief Charlottesville Fire Department



804-517-0564 powers@charlottesville.gov

CITY OF CHARLOTTESVILLE, VIRGINIA CITY COUNCIL AGENDA



Agenda Date:	March 15, 2021
Action Required:	Report
Presenter:	Kaki Dimock, Director, Human Services
Staff Contacts:	Kaki Dimock, Director, Human Services
Title:	Open Society Foundation Emma Lazarus Campaign on Cities Grant Final Report

Background:

On July 20, 2020, City Council appropriated \$300,000 to use as emergency relief for community members ineligible for the Federal CARES stimulus checks. \$250,000 was appropriated from a grant to the Department of Human Services, in coordination with Albemarle County Office of Equity and Inclusion, from the Emma Lazarus Campaign on Cities, a project of the Open Society Foundation. An additional \$50,000 was previously appropriated from the Department of Human Services fund balance in support of grant activities.

Discussion:

With assistance from the city's finance department and treasurer's office, 600 prepaid VISA cards in the amount of \$500 were purchased for distribution to individuals who were ineligible for the Federal stimulus checks due to their status as migrant, immigrant, undocumented or domestic workers. Recognizing that 600 cards was insufficient to provide relief to all members of the community of our community that would be eligible, individuals were prioritized for relief based on three additional critieria:

- Severe economic ned
- Presence of children under 18 years of age in the household
- Medical vulnerability

Community providers with existing relationships with individuals likely to meet eligibility requirements were recruited to distribute cards. These agencies included Sin Barreras, Cville Cares, Piedmont Virginia Community College, International Neighbors, International Rescue Committee, Child Health Partnership, Charlottesville Department of Human Services and Habitat for Humanity.

Community members receiving this financial assistance reported compounded need and medical vulnerabilities. They self identified as:

72.4% - immigrant 37.6% - domestic worker 15.9%- migrant worker3.8%- undocumented worker

93% of recipient households included children under 18 years of age74% of recipient households reported severe economic risk20% of recipient households included someone with medical vulnerability

79% Hispanic/Latinx
7.4% Asian
5.5% Black
3.8% White
3.1% Multiple ethnicities/races
1.2% Native American/Indigenous

Community Engagement:

City and county staff met regularly with service providers focused on improving the well-being of undocumented, immigrant, migrant and domestic workers to ensure that implementation could be achieved in partnership. Decisions around data collection, screening criteria, and government engagement were informed by community service providers with direct knowledge of the needs, conditions, and fears of the targeted population.

Alignment with City Council's Vision and Strategic Plan:

This grant advances the City of Charlottesville's Strategic Plan Goal #1 of an inclusive community of self-sufficient residents.

Budgetary Impact:

N/A.

Recommendation:

N/A

Alternatives:

N/A

Attachments:

N/A