March 2021 BAR Decision

Watkins, Robert < watkinsro@charlottesville.gov>

Thu 3/18/2021 3:30 PM

To: Mike Martin <mike@permit.com>

Certificate of Appropriateness Application

BAR 21-03-02

1001 West Main Street, TMP 100050000

West Main ADC District

Owner: M & J Real Estate, LLC

Applicant: Michael Martin, State Permits, Inc.

Project: Exterior alterations

Dear Mike,

On Tuesday, March 16, the Charlottesville Board of Architectural Review reviewed the above-referenced project. The project was approved as part of the consent agenda. Please find the motion to approve the consent agenda, as well as the motion to approve from the staff report below:

Tim Mohr moves to approve the consent agenda. Carl Schwarz seconds motion.

Motion passes (9-0).

Approval: Having considered the standards set forth within the City Code, including the ADC District Design Guidelines, I move to find the proposed alterations at 1001 West Main Street satisfy the BAR's criteria and are compatible with this property and other properties in the West Main ADC District, and that the BAR approves the application as submitted.

Please let me know if you have any further questions.

All the best,

Robert

Robert Watkins
Assistant Historic Preservation and Design Planner
Neighborhood Development Services
PO Box 911
Charlottesville, VA 22902

City of Charlottesville Board of Architectural Review Staff Report March 16, 2021

Certificate of Appropriateness Application

BAR 21-03-02

1001 West Main Street, TMP 100050000

West Main ADC District

Owner: M & J Real Estate, LLC

Applicant: Michael Martin, State Permits, Inc.

Project: Exterior alterations







Background

Year Built: c1920, 1936

District: West Main Street ADC District

Status: Contributing

A remnant of West Main's 20th century auto-centric history, this structure has been modified and repurposed. The two-story, NE corner is the earliest and of heavy frame and brick with a modern concrete-block and metal panel facing. The SE corner, added after 1920 as a service station, featured an aluminum-framed display windows and an awning. The west end, built in 1936, is brick veneer over terra-cotta block with industrial windows and a bowstring-truss roof from an airplane hangar. This wing had garage door bays and was faced with enameled metal panels.

Prior BAR Reviews

See Appendix

Application

- Submittal: Soos & Associates drawings 1001 Main UVa Medical, dated February 19, 2021: Sheets 001 004. Hilton Displays drawings, Starbucks Coffee #65136, 1001 W Main St, Charlottesville VA 22903, dated February 8, 2021: four sheets.
- Addendum:
 - o Parking lot railing: Awnex, Inc. cut sheet.
 - o Lighting: Trov cut sheets: L50 ASYM fixture; MP-L50-3H-48 masking plates; Wall mount arms
 - O Storefront: Kawneer cut sheet. 190 Narrow Stile Entrance.
 - o Glass: Vitro Architectural Glass spec information.
 - o Grading and plantings: Kimley-Horn drawing, sheet CS-101, dated January 11, 2021.

CoA request for exterior alterations to the east end of the building, including signage, new entrance door and transom, and modification to the parking area, including regrading, new railing, planters, and bike racks. Plantings in container to be Karl Foerster Feather Reed Grass.

Discussion and Recommendations

Staff recommends approval with the understanding that the proposed signage will require a separate sign permit.

Suggested Motions

Approval: Having considered the standards set forth within the City Code, including the ADC District Design Guidelines, I move to find the proposed alterations at 1001 West Main Street satisfy the BAR's criteria and are compatible with this property and other properties in the West Main ADC District, and that the BAR approves the application as submitted.

(or with the following modifications/conditions...)

Denial: Having considered the standards set forth within the City Code, including the ADC District Design Guidelines, I move to find the proposed alterations at 1001 West Main Street do not satisfy the BAR's criteria and are not compatible with this property and other properties in the West Main ADC District, and that for the following reasons the BAR denies the application as submitted:

Criteria, Standards, and Guidelines

Review Criteria Generally

Sec. 34-284(b) of the City Code states that, in considering a particular application the BAR shall approve the application unless it finds:

- (1) That the proposal does not meet specific standards set forth within this division or applicable provisions of the Design Guidelines established by the board pursuant to Sec. 34-288(6); and
- (2) The proposal is incompatible with the historic, cultural or architectural character of the district in which the property is located or the protected property that is the subject of the application.

Pertinent Standards for Review of Construction and Alterations include:

- 1) Whether the material, texture, color, height, scale, mass and placement of the proposed addition, modification or construction are visually and architecturally compatible with the site and the applicable design control district;
- 2) The harmony of the proposed change in terms of overall proportion and the size and placement of entrances, windows, awnings, exterior stairs and signs;
- 3) The Secretary of the Interior Standards for Rehabilitation set forth within the Code of Federal Regulations (36 C.F.R. §67.7(b)), as may be relevant;
- 4) The effect of the proposed change on the historic district neighborhood;
- 5) The impact of the proposed change on other protected features on the property, such as gardens, landscaping, fences, walls and walks;
- 6) Whether the proposed method of construction, renovation or restoration could have an adverse impact on the structure or site, or adjacent buildings or structures;
- 7) Any applicable provisions of the City's Design Guidelines.

Pertinent Guidelines for Site Design and Elements

- B. Plantings
- C. Walls and Fences
- D. Lighting

Pertinent Guidelines for Rehabilitations

B. Facades and Storefronts

Pertinent Guidelines for Signs, Awnings, Vending, and Cafes

- A. Signs
- C. Awnings, Marquees, & Canopies

APPENDIX

Prior BAR Reviews

August 19, 2014 - BAR approved (6-0-1, Mohr) removal of metal panels on the façade.

Application:

http://weblink.charlottesville.org/public/0/edoc/622635/BAR_1001%20West%20Main%20Street_Aug2014.pdf

<u>January 20, 2015</u> – BAR approved (7-0) design that would "unify the building, while giving a nod to its historic context." The goal is to "provide functioning commercial, retail and service space for the growing surrounding context, while still allowing the historic aesthetic to be legible."

- Install garage-style storefront window systems in locations of previous garage doors. Dark bronze aluminum frames with horizontal muntins and clear glass.
- Add some new or enlarged openings with fixed, clear class and horizontal muntins; also close two
 openings on east side.
- Add three new canopies on main entrances, consisting of white steel frame and Douglas Fir wood slats with recessed down-lighting. Attached with steel cable support system.
- Level and clean cornice on east façade.
- Replace roof in same location and design. A 7' louvered screen system will screen rooftop mechanical.
- Parge and paint existing concrete masonry units (CMU).
- Paint colors: Benjamin Moore Squire Hill Bluff (primary) and Graphite (trim).
- Remove metal siding from rear of building. Parge and paint masonry. Basement windows will have glass blocks; second floor windows same material, style, and color as others.

Application:

 $\underline{\text{http://weblink.charlottesville.org/public/0/edoc/622636/BAR_1001\%20West\%20Main\%20Street_Jan20_15.pdf}$

<u>September 17, 2015</u> – Administrative approval to demolish an unstable section of the front wall (east side), to re-frame, and to replace glass per approval plan.

Application:

 $\underline{\text{http://weblink.charlottesville.org/public/0/edoc/649270/BAR_1001\%20West\%20Main\%20Street_Sept2015.pdf}$

November 15, 2016 – BAR approved changes to the west side of the building, revising the design for the building approved in January 2015.

- The window and door openings remain the same on the front and rear facades; on the west façade an existing opening will be reduced in size.
- The parapet is proposed to be raised in the front center façade to create a surround at the entrance doors.
- The materials and colors of the west side of the building has changed from the original white painted masonry. Proposed materials are "Identity Wood" in dark brown and lighter brown, and Crossville "Basalt" 12' x 24' stacked tile at the entry surround. The building owner proposes to paint the east end of the building white, and to paint the rear of the building to match the lighter shade of brown.
- Signage and lighting have changed. Three signs are proposed, which Zoning permits for a retail business on a corner site (101/2 Street and W Main Street). Two gooseneck lights are added at the entrance. Cove lighting is proposed along the metal cap at the roofline.

Application:

http://weblink.charlottesville.org/public/0/edoc/698583/BAR_1001%20West%20Main%20Street_Nov2016.pdf

Architectural Survey Form Other DHR ID: No Data

Property Information

Property Names

Name Explanation Name
Current Name Pizza Hut

Function/Location Gas Station, 1001 West Main Street
Historic Albemarle Gas & Oil Company

Historic Albemarle Gas & Oil Company
Historic Team Tires
Historic Wood Field Hangar

Property Addresses

Current - 1001 Main Street West Route 250

County/Independent City(s): Charlottesville (Ind. City)

Incorporated Town(s):No DataZip Code(s):22903Magisterial District(s):No DataTax Parcel(s):No Data

USGS Quad(s): CHARLOTTESVILLE EAST

Property Evaluation Status

DHR ID: 104-0323

Not Evaluated

Additional Property Information

Architecture Setting: Urban
Acreage: No Data

Site Description:

Summary of 1996 form: This building is located within the general surroundings of a city.

Surveyor Assessment:

1984: A 1907 edition of Sanborne's [sic] Insurance Map shows a 2-story brick furniture store on the western part of the property at 1012 Main Street, and a wood yard with wooden office on the eastern portion at 1003 West Main Street. This wood yard may have been associated with the Piedmont Lumber Corp. which had offices across the street at this time.

1996: This building relates to the 20th century automobile reorientation of West Main street and as such contributes to the historic character of the street. Its earliest section i said by one informant to have formerly served as a dance hall with upstairs rooms to let, a business known as the Stagger Inn. The filling station that forms the southeast corner of the building was built in the 1920s and was later embedded into additions. A Mr. Rothwell acquired the property about 1936 and added the west end, into which he incorporated roof trusses and windows from a hanger at the defunct Foxfield Airport (Wood Field). The business was known at this time as the Albemarle Gas & Oil Company.

Surveyor Recommendation: Recommended Not Eligible

Ownership

Ownership Category Ownership Entity

vate No Data

Primary Resource Information

 Resource Category:
 Commerce/Trade

 Resource Type:
 Service Station

 NR Resource Type:
 Building

 Historic District Status:
 No Data

 Date of Construction:
 Ca 1936

 Date Source:
 Oral History

Historic Time Period: World War I to World War II (1917 - 1945)

Historic Context(s): Commerce/Trade, Transportation/Communication

Other ID Number: No Data

Architectural Style: No discernible style

Form: No Data
Number of Stories: 2.0

March 10, 2021 Page: 1 of 2

Architectural Survey Form Other DHR ID: No Data

DHR ID: 104-0323

Condition: Good

Threats to Resource: Demolition, Development

Architectural Description:

1984: There are enameled metal panels on this 1-story, flat-roofed building with 7 bays. There is a 1-story 1-bay porch with a flat roof and a gas pump island. This building is a "modern enameled garage style" structure built ca. 1955. There is an entrance in every bay; the two east bays contain an office and have fixed plate glass windows with doors with large glass single lights. The western 5 bays are garage bays with 3 garage doors on the overhead tracts and 2 double door entries. There is 1 chimney in the northwest corner of the building. The building has had a history of consistent alteration.

1996: This composite building consists of 3 sections. The earliest section, of indeterminate age, is the building's 2-story northeast corner, and is of heavy frame and brick construction with a modern concrete-block and metal panel facing. The building's southeast corner was added as a service station, and it features aluminum-framed display windows and an awning. The west end is constructed of brick veneer over terra-cotta block and incorporates large industrial windows and a bowstring roof from a former airplane hanger. This wing has several garage door bays and is faced with enameled metal panels.

Exterior Components

ComponentComponent TypeMaterialMaterial TreatmentStructural System andMasonryBrickVeneer

Roof Flat Unknown No Data
Windows Fixed Aluminum No Data

Secondary Resource Information

Historic District Information

Historic District Name:No DataLocal Historic District Name:No DataHistoric District Significance:No Data

CRM Events

Event Type: Survey:Phase I/Reconnaissance

Project Review File Number: No Data

Investigator: J. Daniel Pezzoni

Organization/Company:DHRPhotographic Media:FilmSurvey Date:5/22/1996Dhr Library Report Number:No Data

Project Staff/Notes:

Reconnaissance survey by J. Daniel Pezzoni in 1996 for nearly all files. Original Historic Landmarks commission (Department of Community Development) surveys by Eugenia Bibb, Summer 1984 used for some of these files. Some of these surveys by Bibb date to 1985 or 1986 as well. There are also some Virginia Historic Landmarks Commission forms included from an unspecified year (the 1970s based on physical appearance of forms). These have been completed by W. Kille. Entry into V-CRIS database by Melina Bezirdjian, January 2014.

Bibliographic Information


Bibliography:

Sanborn Maps of Charlottesville, 1891. Telephone interview with Harry Knauf, Charlottesville, VA: May 1996.

Property Notes:

No Data

March 10, 2021 Page: 2 of 2



EXISTING PHOTO - SOUTH



EXISTING PHOTO - EAST



EXISTING PHOTO - SOUTHEAST



EXISTING PHOTO - NORTHEAST




STARBUCKS® 2401 UTAH AVENUE SOUTH SEATTLE, WASHINGTON 98134 (206) 318-1575

THESE DRAWINGS AND THE PROJECT MANUAL ARE CONFIDENTIAL AND SHALL REMAIN THE SOLE PROPERTY OF STARBUCKS ON OTHER PROJECTS OR EXTENSIONS TO THIS PROJECT WITHOUT THE PRIOR WRITTEN CONSENT OF STARBUCKS CORPORATION. THESE DRAWINGS AND SPECIFICATIONS ARE PROTOTYPICAL STARBUCKS STORE (WHICH IS SUBJECT TO CHANGE AT ANYTIME) AND DO NOT REFLECT ACTUAL SITE CONDITIONS. NEITHER PARTY SHALL HAVE ANY OBLIGATION NOR LIABILITY TO THE OTHER (EXCEPT STATED ABOVE) UNTIL A WRITTEN AGREEMENT IS FULLY EXECUTED BY BOTH PARTIES.

STARBUCKS TEMPLATE VERSION i2020-04-20

ARCHITECT OF RECORD

ASOOSOCIATES
Soos & Associates, Inc.
105 Schelter Road Lincolnshire, IL 60069 p: 847 821 7667



STORE #: PROJECT #: 89931-001 ISSUE DATE: 2/19/202 DESIGN MANAGER: PRODUCTION DESIGNER: SOOS CHECKED BY: SOOS

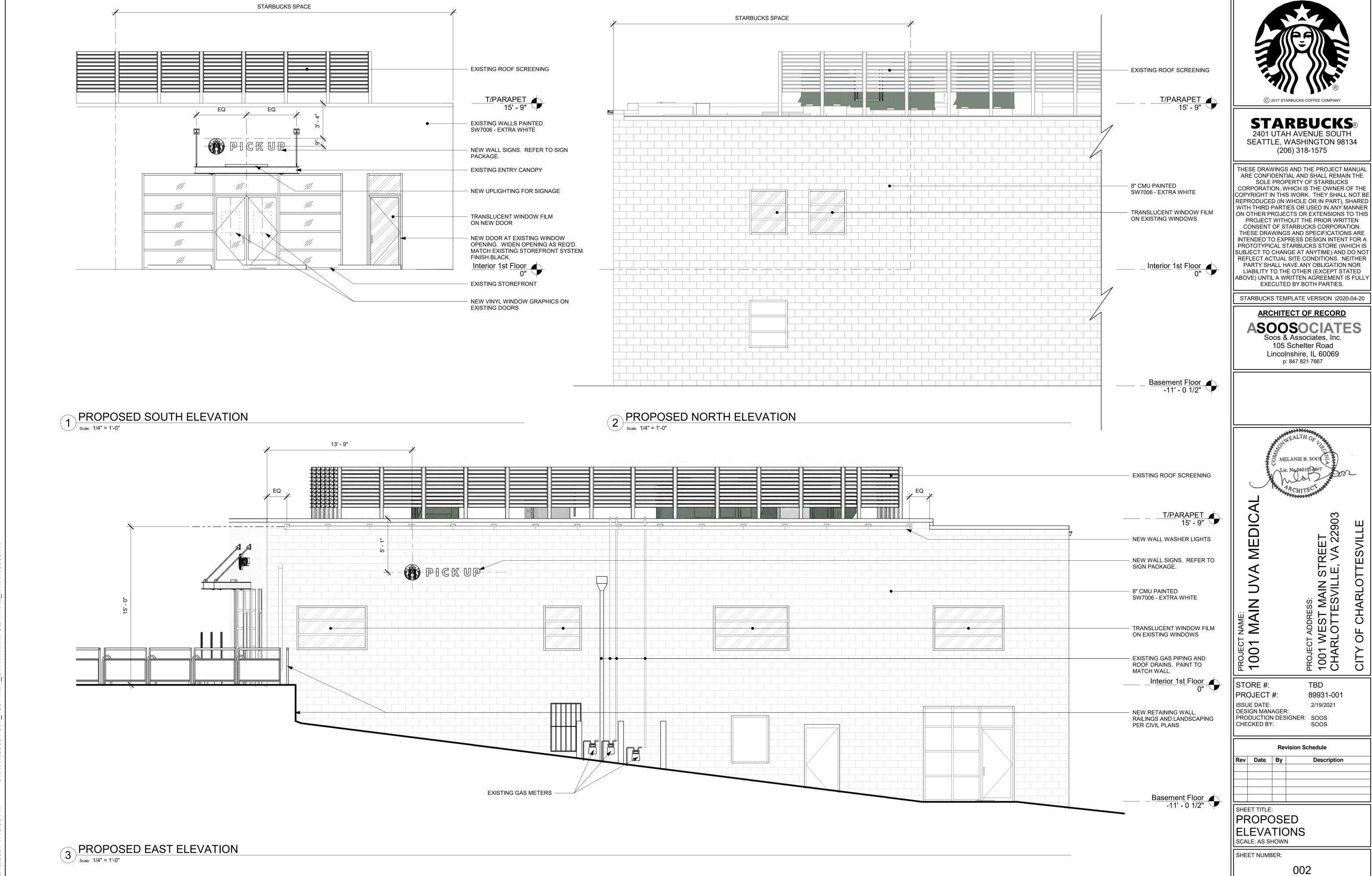
Revision Schedule						
Rev	Date	Ву	Description			

SHEET TITLE:
EXISTING CONDITIONS

SCALE: AS SHOWN

SHEET NUMBER:

001



D:\Revit\89931-001 1001 Main UVA Medical CENTRAL tomreid660



SW 7006 Extra White

Interior / Exterior Location Number: 257-C1

BUILDING PAINT COLOR



VIEW FROM SOUTHWEST



VIEW FROM SOUTH



STARBUCKS® 2401 UTAH AVENUE SOUTH

2401 UTAH AVENUE SOUTH SEATTLE, WASHINGTON 98134 (206) 318-1575


THESE DRAWINGS AND THE PROJECT MANUAL ARE CONFIDENTIAL AND SHALL REMAIN THE SOLE PROPERTY OF STARBUCKS CORPORATION, WHICH IS THE OWNER OF THE COPYRIGHT IN THIS WORK. THEY SHALL NOT BE REPRODUCED (IN WHOLE OR IN PART), SHARED WITH THIRD PARTIES OR USED IN ANY MANNER ON OTHER PROJECTS OR EXTENSIONS TO THIS PROJECT WITHOUT THE PRIOR WRITTEN CONSENT OF STARBUCKS CORPORATION. THESE DRAWINGS AND SPECIFICATIONS ARE INTENDED TO EXPRESS DESIGN INTENT FOR A PROTOTYPICAL STARBUCKS STORE (WHICH IS SUBJECT TO CHANGE AT ANYTIME) AND DO NOT REFLECT ACTUAL SITE CONDITIONS. NEITHER PARTY SHALL HAVE ANY OBLIGATION NOR LIABILITY TO THE OTHER (EXCEPT STATED ABOVE) UNTIL A WRITTEN AGREEMENT IS FULLY EXECUTED BY BOTH PARTIES.

STARBUCKS TEMPLATE VERSION i2020-04-20

ARCHITECT OF RECORD

ASOOSOCIATES Soos & Associates, Inc.

Soos & Associates, Inc. 105 Schelter Road Lincolnshire, IL 60069 p: 847 821 7667



PROJECT ADDRESS: 1001 WEST MAIN STRI CHARLOTTESVILLE, V

STORE #: TBD
PROJECT #: 89931-001
ISSUE DATE: 2/19/2021
DESIGN MANAGER:
PRODUCTION DESIGNER: SOOS
CHECKED BY: SOOS

Revision Schedule					
Rev	Date	Ву	Description		

EXTERIOR RENDERINGS

SCALE: AS SHOWN

SHEET NUMBER:

003



VIEW FROM SOUTHEAST (ABOVE)



VIEW FROM EAST



VIEW FROM SOUTHEAST



VIEW FROM NORTHEAST




STARBUCKS® 2401 UTAH AVENUE SOUTH SEATTLE, WASHINGTON 98134 (206) 318-1575

THESE DRAWINGS AND THE PROJECT MANUAL ARE CONFIDENTIAL AND SHALL REMAIN THE SOLE PROPERTY OF STARBUCKS
CORPORATION, WHICH IS THE OWNER OF THE
COPYRIGHT IN THIS WORK. THEY SHALL NOT BE
REPRODUCED (IN WHOLE OR IN PART), SHARED
WITH THIRD PARTIES OR USED IN ANY MANNER ON OTHER PROJECTS OR EXTENSIONS TO THIS PROJECT WITHOUT THE PRIOR WRITTEN
CONSENT OF STARBUCKS CORPORATION.
THESE DRAWINGS AND SPECIFICATIONS ARE
INTENDED TO EXPRESS DESIGN INTENT FOR A PROTOTYPICAL STARBUCKS STORE (WHICH IS SUBJECT TO CHANGE AT ANYTIME) AND DO NOT REFLECT ACTUAL SITE CONDITIONS. NEITHER PARTY SHALL HAVE ANY OBLIGATION NOR LIABILITY TO THE OTHER (EXCEPT STATED ABOVE) UNTIL A WRITTEN AGREEMENT IS FULLY EXECUTED BY BOTH PARTIES.

STARBUCKS TEMPLATE VERSION i2020-04-20

ARCHITECT OF RECORD

ASOOSOCIATES
Soos & Associates, Inc.
105 Schelter Road Lincolnshire, IL 60069 p: 847 821 7667



STORE #: PROJECT #: 89931-001 ISSUE DATE: 2/19/202:
DESIGN MANAGER:
PRODUCTION DESIGNER: SOOS
CHECKED BY: SOOS

EXTERIOR RENDERINGS

SCALE: AS SHOWN

SHEET NUMBER:

004

STARBUCKS COFFEE #65136 1001 W Main St Charlottesville VA 22903



21-53853

HILTONDISPLAYS

125 HILLSIDE DRIVE • GREENVILLE SC 29607 P 800 353 9132 • F 864 242 2204 www.hiltondisplays.com

ELEVATION

- **A** CHANNEL LETTERS
- **B** WINDOW VINYL
- **(C)** WINDOW VINYL



Scale: 1/4" = 1' (11x17 paper)

HILTONDISPLAYS

125 HILLSIDE DRIVE • GREENVILLE SC 29607 P 800 353 9132 • F 864 242 2204 www.hiltondisplays.com

QID 21-53853

JOB NAME

Starbucks 65136

LOCATION

1001 W Main St Charlottesville VA 22903

CUSTOMER CONTACT

SALESMAN / PM

Stasia Rohn

DESIGNER

Glenn Miller

DWG. DATE

2-08-21

REV. DATE / REVISION

SCALE

As Noted

FILE

2021/Starbucks/Locations/ Charlottesville VA/21-53853/ SB Charlottesville VA 21-53853


DESIGN SPECIFICATIONS ACCEPTED BY:

EST: CLIENT:

.

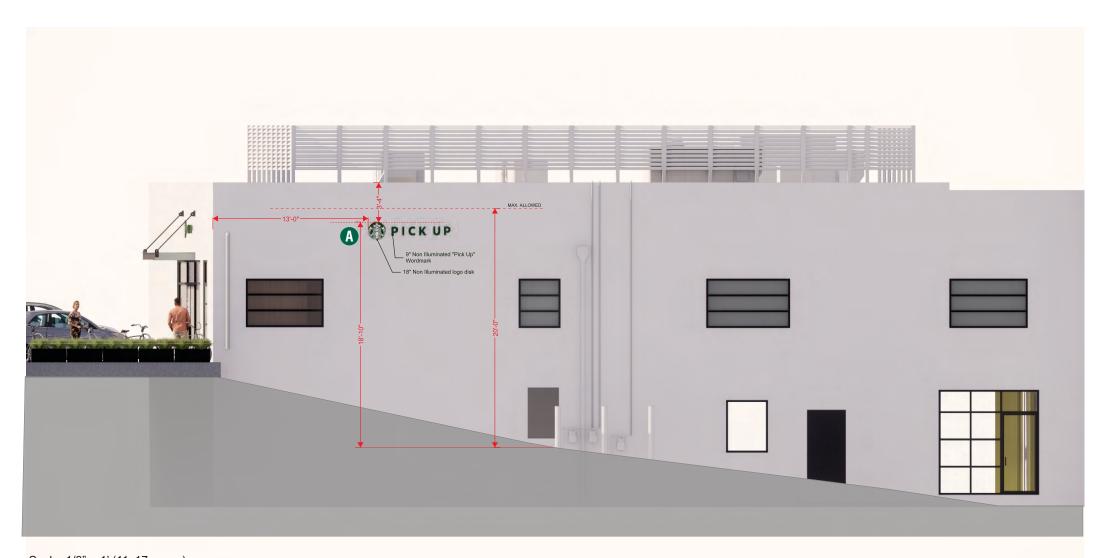
SLS/PM: LANDLORD:

THE INTENT OF THIS DRAWING IS TO SHOW A CONCEPTUAL REPRESENTATION OF THE PROPOSED SIGNAGE. DUE TO VARIATIONS IN PRINTING DEVICES AND SUBSTRATES, THE FINISHED PRODUCT MAY DIFFER SLIGHTLY FROM DRAWING.



ELEVATION

- **A** CHANNEL LETTERS
- **B** WINDOW VINYL
- **()** WINDOW VINYL



Scale: 1/8" = 1' (11x17 paper)

HILTONDISPLAYS

125 HILLSIDE DRIVE • GREENVILLE SC 29607 P 800 353 9132 • F 864 242 2204 www.hiltondisplays.com

QID 21-53853

JOB NAME

Starbucks 65136

LOCATION

1001 W Main St Charlottesville VA 22903

CUSTOMER CONTACT

SALESMAN / PM

Stasia Rohn

DESIGNER

Glenn Miller

DWG. DATE

2-08-21

REV. DATE / REVISION

SCALE

As Noted


FILE

2021/Starbucks/Locations/ Charlottesville VA/21-53853/ SB Charlottesville VA 21-53853

DESIGN SPECIFICATIONS ACCEPTED BY:

EST:	CLIENT:
SLS/PM:	LANDLORD:

THE INTENT OF THIS DRAWING IS TO SHOW A CONCEPTUAL REPRESENTATION OF THE PROPOSED SIGNAGE. DUE TO VARIATIONS IN PRINTING DEVICES AND SUBSTRATES, THE FINISHED PRODUCT MAY DIFFER SLIGHTLY FROM DRAWING.





EXTERIOR CHANNEL LETTERS - NON-ILLUMINATED - TRIMLESS - 2:1

Qty. 2

A

Scale: 3/8" = 1' (11x17 paper)

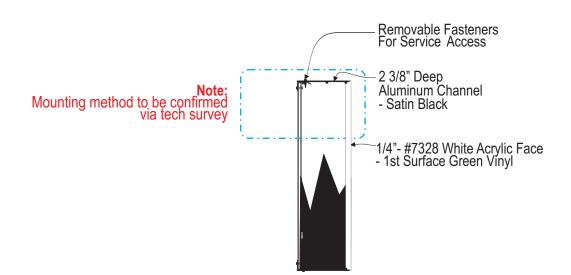
7'-6 3/4"

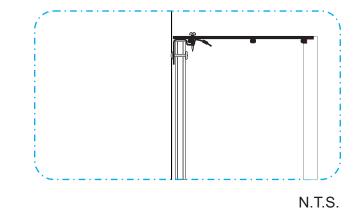
PICKUP 6-0

9" CHANNEL LETTERS **GREEN with 18" SIREN**

SBC-SDS-18-EXT-SIREN-NIL

SBC-SDS-9-PU-EXT-NIL-G





HILTONDISPLAYS

125 HILLSIDE DRIVE • GREENVILLE SC 29607 P 800 353 9132 • F 864 242 2204 www.hiltondisplays.com

QID 21-53853

JOB NAME

Starbucks 65136

LOCATION

1001 W Main St Charlottesville VA 22903

CUSTOMER CONTACT

SALESMAN / PM

Stasia Rohn

DESIGNER

Glenn Miller

DWG. DATE

2-08-21

REV. DATE / REVISION

SCALE

As Noted

FILE

2021/Starbucks/Locations/ Charlottesville VA/21-53853/ SB Charlottesville VA 21-53853

DESIGN SPECIFICATIONS ACCEPTED BY:

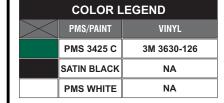
<u>`</u>	EST:	CLIENT:
	SLS/PM:	LANDLORD:
-		

THE INTENT OF THIS DRAWING IS TO SHOW A CONCEPTUAL REPRESENTATION OF THE PROPOSED SIGNAGE. DUE TO VARIATIONS IN PRINTING DEVICES AND SUBSTRATES, THE FINISHED PRODUCT MAY DIFFER SLIGHTLY FROM DRAWING



N.T.S.





Werner, Jeffrey B

From: Mike Martin <mike@permit.com>
Sent: Monday, March 8, 2021 10:23 AM

To: Werner, Jeffrey B
Cc: Stasia Rohn

Subject: Re: BAR Submittal for 3/16 Meeting -- Starbucks -- 1001 W Main St

Attachments: Glass label.pdf; Trov_L50_SpecSheet_Asymmetric_Cove_updated.pdf; 17-2225_190_350_

500_Door.pdf; 21486_Canada_United States_AWNEX (1).pdf; trov-masking-plate.pdf;

89931-001 1001 Main EXISTING CANOPY.PDF; trov-wall-mount-arm.pdf

WARNING: This email has originated from **outside of the organization**. Do not click links or open attachments unless you recognize the sender and know the content is safe.

Good Morning Jeff,

Please find attached the following items as requested:

- Cutsheets for the new wall lighting and accessories. The lights are spec'd at 2700K and 90CRI, so should be good on that.
- Cutsheets for new door and glass. VLT for glass is 82 so should be good as well. This is a standard spec, not specifically noted on the dwgs. Should we revise and update to include these specifics?
- Railing cutsheet
- Existing canopy markup (dimensions and pics).

We are working on providing you info in regards to any plantings at the parking lot.

Thank you,

Michael Martin

Project Manager State Permits, Inc. 319 Elaines Ct Dodgeville, WI 53533 D:608-407-9090 mike@permit.com

On Fri, Mar 5, 2021 at 3:25 PM Werner, Jeffrey B <wernerjb@charlottesville.gov> wrote:

No problems. Monday works.

Sorry to throw that you on a Friday afternoon! Sunny and 46 here, so I'm trying to clear off my list.

Jeff



Single-Source Packages Generate Versatile First Impressions



Tough yet attractive, Kawneer's Standard Entrances are designed as a single-source package of door, door frame and hardware that is easily adaptable to custom requirements. Designed to complement new or remodel construction as well as modern or traditional architecture, they are engineered, constructed and tested to make a good first impression while withstanding the rigors of constant use by occupants and visitors.

PERFORMANCE

To resist both lever arm and torsion forces that constantly act on any door, all three entrances feature welded corner construction with Sigma deep penetration and fillet welds plus mechanical fastenings at each corner – a total of 16 welds per door. Each door corner comes with a limited lifetime warranty, good for the life of the door under normal use. It is transferable from building owner to owner and is in addition to the standard two-year warranty covering material and workmanship of each Kawneer door.



- Thermoplastic elastomer weatherstrip in blade stop of frame jambs, header or transom bar.
- Integral polymeric fin attached to adjustable astragal, creating an air barrier between pairs of doors.
- 3. Optional surfaceapplied bottom weatherstrip with flexible blade gasket. Extruded raised lip on threshold to provide continuous contact for bottom weatherstrip.
- Standard 1/4" beveled glass stops to sheet water and dirt off without leaving residue.
- Available in all finishes offered by Kawneer.

ECONOMY

Kawneer's bulb neoprene weatherstripping forms a positive seal around the door frame and provides a substantial reduction in air infiltration, resulting in improved comfort and economies in heating and cooling costs. The system is wear- and temperature-resistant and replaces conventional weatherproofing. The bottom weatherstrip at the interior contains a flexible blade gasket to meet and contact the threshold, enhancing the air and water infiltration performance characteristics.

190 NARROW STILE ENTRANCE

- Is engineered for moderate traffic in applications such as stores, offices and apartment buildings
- Vertical stile measures 2-1/8", top rail 2-1/4" and bottom rail 3-7/8"
- Results in a slim look that meets virtually all construction requirements

350 MEDIUM STILE ENTRANCE

- Provides extra strength for applications such as schools, institutions and other high-traffic applications
- Vertical stiles and top rails measure 3-1/2"
- Bottom rail measures 6-1/2" for extra durability

500 WIDE STILE ENTRANCE

- Creates a monumental visual statement for applications such as banks, libraries and public buildings
- Vertical stiles and top rail measures 5"; bottom rail measures 6-1/2"
- Results in superior strength for buildings experiencing heavy traffic conditions

GENERAL

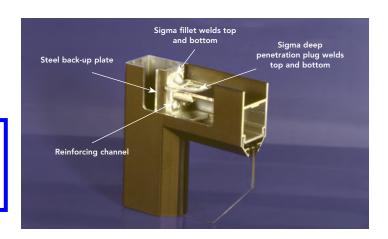
- Heights vary up to 10'; widths range from approximately 3' to 4'
- Door frame face widths range to a maximum of 4", while depths range to 6"
- Door operation is single- or double-acting with maximum security locks or touch bar panics standard
- Architect's classic 1" round, bent bar push/pull hardware is available in various finishes and sizes
- Infills range from 1/4" to 1"

FOR THE FINISHING TOUCH

Architectural Class I anodized aluminum finishes are available in clear and Permanodic® color choices.

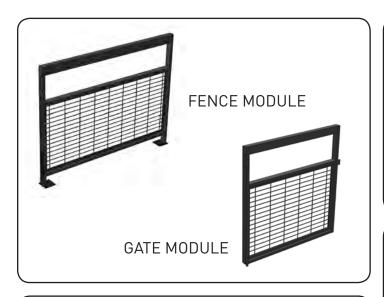
Painted finishes, including fluoropolymer, that meet AAMA 2605 are offered in many standard choices and an unlimited number of specially designed colors.

Solvent-free powder coatings add the "green" element with high performance, durability and scratch resistance that meet the standards of AAMA 2604.





STARBUCKS FENCE



Specs:

Materials:

- Aluminum Frame
- Steel Mesh and Feet

Finish:

 Powder Coated Starbucks Flat Black, #MT0028

Size:

- Fence, 42" high x 54" wide x 2" thick
- 3" gap between modules
- 4" wide plate at foot
- Gate, 38-1/4" high x 38" wide x 2" thick.

Weight:

• 33 lbs per module

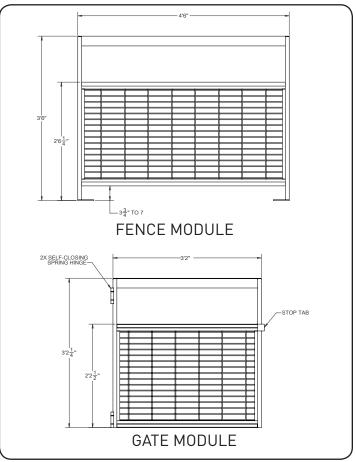
How to Request a Quote:

Send your Patio Layout along with dimensions include openings and gates to Awnex.

Description:

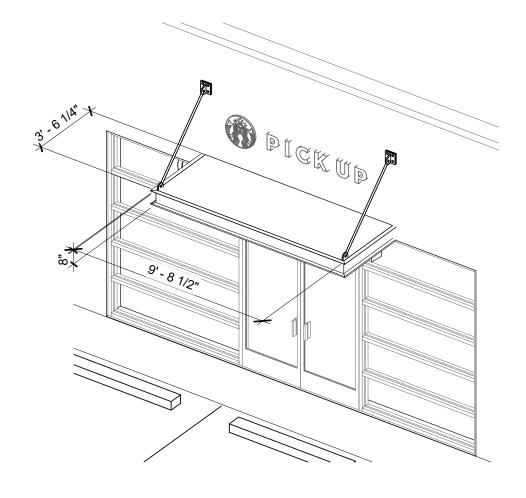
Create the perfect atmosphere with this exclusive Starbucks Patio Fencing system. This flexible sectional design can be configured to fit Starbucks Patios. Finished with Starbucks classic Black and built with 100% recyclable aluminum.

Made in USA.



Contact:

Sales@awnexinc.com 770-704-7140 www.awnexinc.com









PROJECT NAME:
1001 MAIN UVA MEDICAL

PROJECT ADDRESS:

1001 WEST MAIN STREET CHARLOTTESVILLE, VA 22903 PROJECT NUMBER: 89931-001

STORE NUMBER: TBD

DESIGN MANAGER:

THESE DRAWINGS AND SPECIFICATIONS ARE CONFIDENTIAL AND SHALL REMAIN THE SOLE PROPERTY OF STARBUCKS CORPORATION WHICH IS THE OWNER OF THE COPYRIGHT IN THIS WORK. THEY SHALL NOT BE REPRODUCED (IN WHOLE OR IN PART), SHARED WITH THIRD PARTIES OR USED IN ANY MANNER OR OTHER PROJECTS OR EXTENSIONS TO THIS PROJECT WITHOUT THE PRIOR WRITTEN CONSENT OF STARBUCKS CORPORATION. THESE DRAWINGS AND

STARBUCKS CORPORATION. THESE DRAWINGS AND STARBUCKS CORPORATION. THESE DRAWINGS AND STARBUCKS STORE (WHICH IS SUBJECT TO CHANGE AT ANYTIME) AND DO NOT REFLECT ACTUAL SITE CONDITIONS. NEITHER PARTY SHALL HAVE ANY OBLIGHTON NOR LIABILITY TO THE OTHER (EXCEPT STATED ABOVE) UNTIL A WRITTEN AGREEMENT IS FULLY EXECUTED BY BOTH PARTIES.



STARBUCKS COFFEE COMPANY

2401 UTAH AVENUE SOUTH SEATTLE, WASHINGTON 98026

(206) 318-1575

ISSUE DATE: 03/07/21

SHEET 005



Architectural Sample For Glass Aesthetics Only

Project: 1001 W. Main St Type: Storefront

Customer: Starbucks

Fabricator: TBD

Glass Lite: Solarcoat Low-e on Clear 6mm (2)

VLT	Exterior		/alue	SC	SHGC	LSG
(%)	Reflectance (%)	Winter	Summer			
82.00	10.00	0.65	0.50	0.82	0.72	1.14

Contact Name: Thomas Reid Phone: 8478217667



TRŌV

OVERVIEW • SPECIFICATIONS

ACCESSORIES | MASKING PLATES

DATE PROJECT FIRM TYPE

TROV MASKING PLATES ARE USED WHEN NO STRUCTURE EXISTS TO HIDE THE FIXTURE.
MASKING PLATES CAN BE INSTALLED BEFORE THE FIXTURES AND CAN BE PAINTED IN THE FIELD.

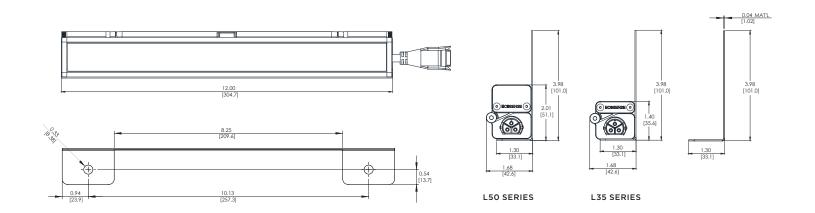
FEATURES:

- COMPATIBLE WITH L35 AND L50 SERIES FIXTURES
- 3" MASKING PLATE IS STANDARD AND CONTACT ECOSENSE FOR CUSTOM HEIGHTS
- AVAILABLE IN 12" AND 48" LENGHTS
- CLEAR ANODIZED ALUMINUM



PHYSICAL

DIMENSIONS MATERIAL W 1.3" x H 3.98" x L 12/48" ; (33.1mm x 101mm x 304.7/1201mm) APPROX CLEAR ANODIZED ALUMINUM



ORDERING

PART NUMBER DESCRIPTION

MP-L50-3H-12 MASKING PLATE, 3IN HIGH, 12IN, L50 & L35

MP-L50-3H-48 MASKING PLATE, 3IN HIGH, 48IN, L50 & L35

LIMITED WARRANTY 5 YEARS

ECOSENSE LIGHTING INC. 915 WILSHIRE BLVD SUITE 2175 LOS ANGELES, CA 90017 **P** • 310.496.6255

F • 310.496.6256 **T** • 855.632.6736

855.6.ECOSEN

SPECIFICATIONS SUBJECT TO CHANGE WITHOUT NOTICE. VISIT ECOSENSELIGHTING.COM FOR THE MOST CURRENT SPECIFICATIONS.

© 2015 ECOSENSE LIGHTING INC. ALL RIGHTS RESERVED.

ECOSENSE, THE ECOSENSE LOGO AND ECOSPEC ARE REGISTERED TRADEMARKS OF ECOSENSE LIGHTING INC



 $\mathsf{TR}\,\bar{\mathsf{O}}\,\mathsf{V}^{\circ}$

OVERVIEW • SPECIFICATIONS

ACCESSORIES | WALL MOUNT ARM

FIRM PROJECT DATE TYPE

TROV MOUNTING ARMS ARE USED WHEN THERE IS NO STRUCTURE TO MOUNT THE FIXTURE AWAY FROM THE WALL.

FEATURES:

- COMPATIBLE WITH L35 AND L50 SERIES FIXTURES
- AVAILABLE IN 6", 12", 18" AND 24" LENGTHS
- · MOUNTS TO ALL COMMON JUNCTION BOXES
- NO VISIBLE MOUNTING HARDWARE AND LEADER CABLE

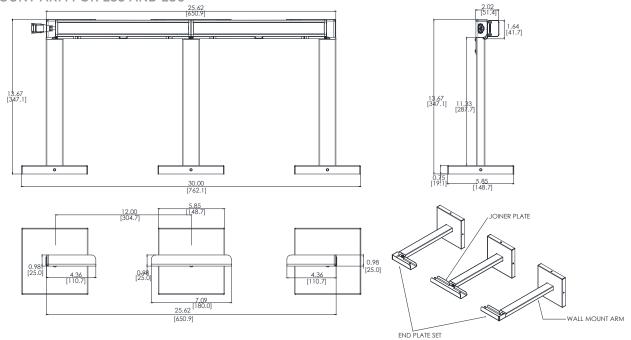


PHYSICAL

DIMENSIONS MATERIAL

W 1.79" x H 2.31" x L 11.77"; (45.5mm x 58.6mm x 299mm) APPROX END OF JOINING PLATES: CLEAR ANODIZED ALUMINUM; ARMS AND CANOPY, STEEL POWDER COATED SILVER

WALL MOUNT ARM FOR L35 AND L50



ORDERING

PART NUMBER DESCRIPTION

WMA-L-CA-06 6 INCH WALL MOUNT ARM WMA-L-CA-12 12 INCH WALL MOUNT ARM WMA-L-CA-18 18 INCH WALL MOUNT ARM 24 INCH WALL MOUNT ARM WMA-L-CA-24

WALL MOUNT ARM END PLATE SET WMA-L-END WALL MOUNT ARM JOINER PLATE WMA-L-JNR

LIMITED WARRANTY 5 YEARS

ECOSENSE LIGHTING INC. 915 WILSHIRE BLVD **SUITE 2175** LOS ANGELES, CA 90017

P • 310.496.6255

F • 310.496.6256

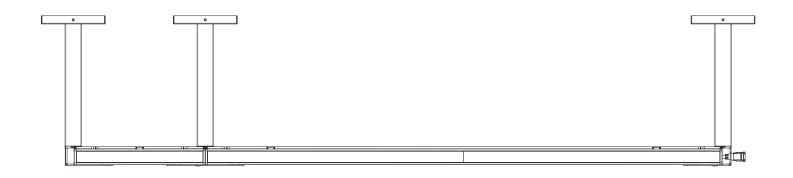
T • 855.632.6736 855.6.ECOSEN SPECIFICATIONS SUBJECT TO CHANGE WITHOUT NOTICE VISIT **ECOSENSELIGHTING**.COM FOR THE MOST CURRENT SPECIFICATIONS.


© 2018 ECOSENSE LIGHTING INC. ALL RIGHTS RESERVED. ECOSENSE, THE ECOSENSE LOGO, TROV AND ECOSPEC ARE REGISTERED TRADEMARKS OF ECOSENSE LIGHTING INC.

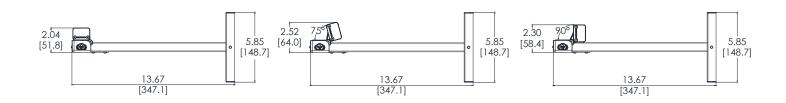
ECOSENSELIGHTING.COM



WALL MOUNT ARM FOR L35 AND L50







DATE PROJECT FIRM TYPE

THE L50 INCLUDES PATENTED OPTICAL DESIGN THAT DELIVERS THE WIDEST RANGE OF BEAM ANGLE OPTIONS FOR PRECISE COVE, WALL GRAZING, WALL WASHING OR LINE OF LIGHT APPLICATIONS, EXCLUSIVE FLIP TO FLAT™ HINGE DESIGN PROVIDES FLEXIBILITY WHEN MANAGING SMALL COVE DETAILS. TROV OFFERS SMOOTH, FLICKER FREE DIMMING DOWN TO 0%.

FFATURES:

- DIM TO 0%, ELV REVERSE PHASE
- 24 BEAM ANGLES
- · MULTI-VOLT
- FLIP TO FLAT™
- 6 CCT OPTIONS
- 80+ AND 90+ CRL OPTIONS
- IP54 INTERIOR AND IP66 EXTERIOR OPTIONS



MODEL/ SIZE	INTERIOR/ EXTERIOR	LENGTH	POWER	ССТ		CRI	VOLTAGE	OPTICS	
L50	E	12" (48")	02 04 06 08 10	22 27 30	MONO COLOR GR**** BL AM RD***	80 90*) Blank For Color	(120-277V)	GRAZING 9 x 9 9 x 17 9 x 29 9 x 59 15 x 15 15 x 23 15 x 35 15 x 65 COVE 120** Asym LINE OF LIGHT LOL	WASHING 25 x 25 25 x 33 25 x 45 25 x 75 39 x 9 55 x 25 40 x 40 40 x 48 40 x 60 40 x 90 45 x 15 70 x 40 70 x 70

 $\textbf{EXAMPLE}: L50-I-48-10-27-90-MULT-15x65 \\ *90 \ \text{CRi not available in } 2200 \ \text{K or } 5000 \ \text{K} \\ **120 \ \text{is only available with Exterior option}. \ \text{See L35 spec sheet for interior } \\ \text{Example}: L50-I-48-10-27-90-MULT-15x65} \\ *90 \ \text{CRi not available in } 2200 \ \text{K or } 5000 \ \text{K} \\ **120 \ \text{is only available with Exterior option}. \ \text{See L35 spec sheet for interior } \\ \text{Example}: L50-I-48-10-27-90-MULT-15x65} \\ *90 \ \text{CRi not available in } 2200 \ \text{K or } 5000 \ \text{K} \\ **120 \ \text{is only available with Exterior option}. \ \text{See L35 spec sheet for interior } \\ \text{Example}: L50-I-48-10-27-90-MULT-15x65} \\ *90 \ \text{CRi not available in } 2200 \ \text{K or } 5000 \ \text{K} \\ **120 \ \text{Is only available with Exterior option}. \ \text{See L35 spec sheet} \\ \text{Example}: L50-I-48-10-27-90-MULT-15x65} \\ *90 \ \text{CRi not available in } 2200 \ \text{K or } 5000 \ \text{K} \\ **120 \ \text{Is only available with Exterior option}. \ \text{See L35 spec sheet} \\ \text{Example}: L50-I-48-10-27-90-MULT-15x65} \\ **120 \ \text$ **Red is not available in 12W or 10W. ****Green is not available in 12W.

PERFORMANCE	WATTS	OPTIC	LUMEN OUTPUT	EFFICACY
	2W	ASYM	110 lm/LF (361 lm/m)	55 Im/W
	4W	ASYM	302 lm/LF (1037 lm/m)	76 lm/W
	6W)	ASYM	482 (Im/LF) (1614 Im/m)	80 (Im/W)
	8W	ASYM	675 lm/LF (2224 lm/m)	84 Im/W
	10W	ASYM	785 lm/LF (2644 lm/m)	79 lm/W
	12W	ASYM	923 lm/LF (2752 lm/m)	77 Im/W

ALL LUMEN DATA IS FROM 4000K 80CRI FIXTURES. PLEASE SEE PHOTOMETRY SPEC SHEET FOR ADDITIONAL LUMEN DATA

COLOR RENDERING INDEX 80+,90+

COLOR CONSISTENCY 2-STEP MACADAM ELLIPSE

LUMEN DEPRECIATION / RATED LIFE WATTS | L70 @ 25C | L70 @ 50C | L90 @ 25C | L90 @ 50C >150,000 >70,000 >50,000 >25,000

* CALCULATIONS FOR LED FIXTURES ARE BASED ON MEASUREMENTS THAT COMPLY WITH IES LM-80 TESTING PROCEDURES AND IES TM-21 CALCULATOR

ELECTRICAL POWER CONSUMPTION $2W^*/LF \ (6.6W/M) \ ; \ 4W/LF \ (13.2W/M) \ ; \ 6W/LF \ (19.8W/M) \ ; \ 8W/LF \ (26.4W/M) \ ; \ 10W/LF \ (33W/M) \ ; \ 12W/FL \ (39.6W/M) \ ; \ 10W/LF \ (39.6W/M) \ ; \$ * 3W/LF (9.9W/M) at 220V -277V

MAX FIXTURE RUN LENGTH

	2W.	/LF	4W	/LF	6W	/LF	8W.	/LF	10 W	//LF	12W	//LF
Volts	Max Run all 1'	Max Run all 4'										
120	214	214	186	186	152	152	114	114	91	91	76	76
220	374	392	340	340	277	277	209	209	95	167	95	139
277	374	494	374	428	349	349	263	263	95	190	95	175

POWER FACTOR **OPERATING VOLTAGE**

MULTIVOLT: 110-277VAC, 50/60 Hz

DRIVER

INTEGRAL TO FIXTURE; DE-RATED POWER AND SYNCHRONOUS START-UP AT FULL BRIGHTNESS

FREEDOM TO CREATE™

STARTUP TEMPERATURE **OPERATING TEMPERATURE** STORAGE TEMPERATURE

-40°F TO 122°F (-40°C TO 50°C) -40°F TO 122°F (-40°C TO 50°C)

-40°F TO 176°F (-40°C TO 80°C)

4W, 6W, 8W, 10W, 12W > 0.9, 2W < 0.9



ECOSENSE LIGHTING INC. 837 NORTH SPRING STREET SUITE 103 LOS ANGELES, CA 90012

P • 310.496.6255 **F** • 310.496.6256

T • 855.632.6736 855.6.ECOSEN SPECIFICATIONS SUBJECT TO CHANGE WITHOUT NOTICE. VISIT ECOSENSELIGHTING.COM FOR THE MOST CURRENT SPECIFICATIONS. © 2019 ECOSENSE LIGHTING INC. ALL RIGHTS RESERVED. ECOSENSE, THE ECOSENSE LOGO, RISE, TROV, SLIM COVE AND ECOSPEC ARE REGISTERED TRADEMARKS OF ECOSENSE LIGHTING INC.

OVERVIEW .	SPECIFICATIONS	 ORDERING
------------	-----------------------	------------------------------

INTERIOR + EXTERIOR | L50 ASYM

DATE	PROJECT	FIRM		
CONTROL	DIMMING	110-277VAC, ELV TYPE 0.07%-100%, REVERSE PHASE, TRAILING EDGE ETC control systems require 0-10V control using EcoSense LDCM. TROV will not work with ETC phase dimmers.		
PHYSICAL	DIMENSIONS	W 1.6" x H 2" x L 12"/48"; (41.6mm x 50.5mm x 304.7mm/1201mm)		
	HOUSING /LENS	EXTRUDED ALUMINUM; UV STABILIZED POLYCARBONATE; STAINLESS STEEL FASTENERS; PLASTIC ENDCAPS RUBBER OVERMOLD FOR CABLE ASSEMBLY		
	WEIGHT	1.52LBS / 0.69KG (1FT) ; 4.95LBS / 2.25KG (4FT)		
	CONNECTORS	INTEGRAL MALE/ FEMALE CONNECTORS		
	ENVIRONMENT	INDOOR • ETL CERTIFIED FOR DRY/DAMP LOCATIONS IP54 OUTDOOR • ETL CERTIFIED FOR WET LOCATIONS IP66 IMPACT RATED TO IK10 Not intended to be used in water features such as waterfalls, fountains, etc.		
	BEAM ANGLE	GRAZING, WASHING, COVE, ASYMMETRIC, LINE OF LIGHT		
	MOUNTING OPTIONS	INTEGRAL MOUNTING AND ADJUSTABLE AIMING FROM 0°-180° IN 15° INCREMENTS		
FIXTURE RATING & CERTIFICATIONS	CE, ETL CERTIFIED RoHS COMPLIANT ENERGY STAR COMPLIANT RCM CERTIFIED	Title 24 JA8-2016 *90 CRI models only		







LIMITED WARRANTY 5 YEARS

WIRING OPTIONS (MVOLT): 110-277VAC

Power Cable Assembly, TROV, Leader/Jumper, 10 foot	CBL-3P-L-UNV-10*
Power Cable Assembly, TROV, Leader/Jumper, 50 foot	CBL-3P-L-UNV-50*
Power Cable Assembly, TROV, Jumper, 5 foot	CBL-3P-L-UNV-05**
Power Cable Assembly, TROV, Jumper, 1 foot	CBL-3P-L-UNV-01**
Power Cable Assembly, TROV, Adjustable Jumper, 0" to 7"	CBL-3P-L-UNV-ADJ
Power Cable Assembly, TROV, Male and Female terminator caps	CBL-3P-L-UNV-CAPS

Two (2) terminators are included with the 10' and 50' power cable. One Leader need per circuit/fixture run. Cables are not plenum rated. ** If using the 5' or 1' power cable assembly as a leader to power a run one set of CBL-3P-L-UNV-CAPS will also be need per cable.

0-10V CONTROL OPTIONS

100-120VAC / 277VAC Linear Dimming Control Module 0-10V - Plenum Rated LDCM-PL-120-277-010V-GR

All products come standard with ELV dimming capabilities. 0-10V Control options required for operation at 0-10V.

OPTIONAL ACCESSORIES

Mounting

Mounting Track and Clips Set, 48 Inch Track, 8 Clips MNT-L-TRKCLIP-48 48" track and clips set will work with one 48" fixture or four 12" fixtures. (FOR INTERIOR USE ONLY) Mounting Track and Clips Set, 12 Inch Track, 2 Clips.......MNT-L-TRKCLIP-1212" track will not work with 48" fixtures. (FOR INTERIOR USE ONLY)

Mounting Track Clip, TROV, Set of 2......MNT-L-CLIP.......Clips needed = 12" fixtures need 1 set of 2 and 48" fixture needs 2 sets of 2. 90 Degree L bracket, TROV, Set of 2MNT-L-LBKTL-Brackets needed = 12" fixtures need 1 set of 2 and 48" fixture needs 1 set of 2. Angle Locking Clip, TROV, Pack of 10......MNT-L-ANGLOCKAngle Locks needed = 12" fixtures need 1 and 48" fixtures need 2.

(Must order separately) Mounting, Fine Adjustment Bracket, TROV......MNT-L-FAB......Fine Adjustment Brackets needed = 12" fixtures need 1 and 48" fixtures need 2. *Fine Adjustment Bracket is highly recommended for Grazing Optics.

Mounting, Fine Adjustment L-Bracket, TROVMNT-L-LFABFine Adjustment L-Brackets needed = 12" fixtures need 1 and 48" fixtures need 2. *Fine Adjustment L-Bracket is recommended for Asymetric Optics when aiming is needed.

Wall Mount Arm

Wall Mount Arm, 6 inch, TROV	WMA-L-CA-06
Wall Mount Arm, 12 inch, TROV	WMA-L-CA-12
Wall Mount Arm, 18 inch, TROV	WMA-L-CA-18
Wall Mount Arm, 24 inch, TROV	WMA-L-CA-24
Wall Mount Arm End Plate Set, TROV, Includes Left and R	ghtWMA-L-END
Wall Mount Arm Joiner Plate, TROV	WMA-L-JNR

Wall Mount Arms needed = For individual fixture installations two arms and one end set will be needed per fixture. For continuous run installation one endset will be needed per run. Each end set contains one left and one right end plate. One joining set wll be needed per joint. One arm per fixture will be need plus one extra arm to complete the run. For example: A 10ft run made with two 4ft and two 1ft fixtures will contain; 1 x WMA-L-END, 3 x WMA-L-JNR, and 5 x WMA-L-CA-12. Leader cables are not included with wall mount arms, end sets, or joiners sets.

Masking Plates

Masking Plate, 3 inch high, 12 inch, L50 & L35	MP-L50-3H-12
Masking Plate, 3 inch high, 48 inch, L50 & L35	MP-L50-3H-48

Masking Plates needed = One 12" plate is needed per 12" fixture and one 48" plate is needed per 48" fixture.

Landscape Stake

Landscape Stake, 6 inch,	TROV, Set of 2	LS-L-STK-06
Landscape Stake, 12 inch,	TROV, Set of 2	LS-L-STK-12
Landscape Stake, 18 inch	TROV, Set of 2	LS-L-STK-18

Landscape Stakes needed = 12" and 48" fixtures both need one set of 2.

Wire Box

Conduit Connection, Wire Box, TROV, Interior Only, L50CC-L-WIREBOX

Wire box can be used instead of a leader cable to start a run. 1/2" conduit fitting can attach directly to the box on one end and the fixture to the other.



ECOSENSE LIGHTING INC. 837 NORTH SPRING STREET SUITE 103 LOS ANGELES, CA 90012

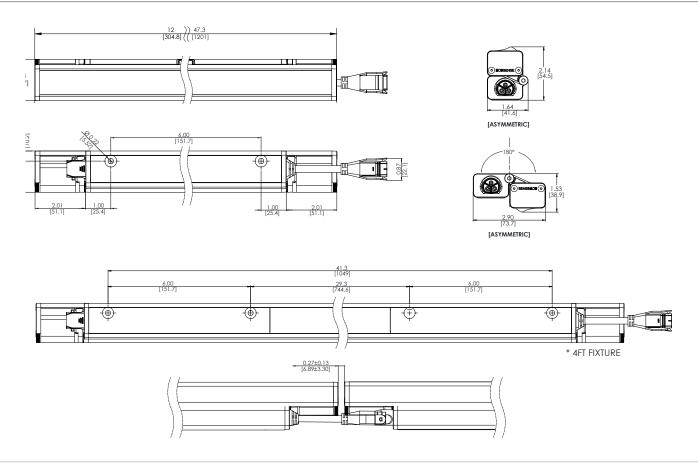
P • 310.496.6255

F • 310.496.6256

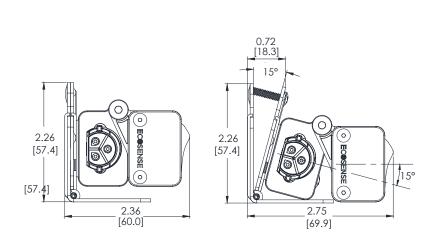
T • 855.632.6736 855.6.ECOSEN

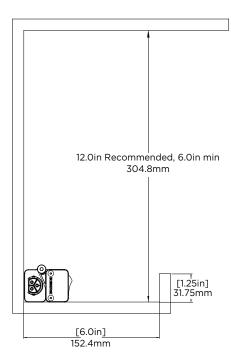
© 2019 ECOSENSE LIGHTING INC. ALL RIGHTS RESERVED. ECOSENSE, THE ECOSENSE LOGO, RISE, TROV, SLIM COVE AND ECOSPEC ARE REGISTERED TRADEMARS OF ECOSENSE LIGHTING INC. FREEDOM TO CREATE™

DATE PROJECT FIRM TYPE



Fine Adjustable L-Bracket:







ECOSENSE LIGHTING INC. 837 NORTH SPRING STREET SUITE 103 LOS ANGELES, CA 90012

- **P** 310.496.6255
- **F** 310.496.6256
- **T** 855.632.6736 855.6.ECOSEN

SPECIFICATIONS SUBJECT TO CHANGE WITHOUT NOTICE. VISIT ECOSENSELIGHTING.COM FOR THE MOST CURRENT SPECIFICATIONS. 0 2019 ECOSENSE LIGHTING INC. ALL RIGHTS RESERVED. ECOSENSE, THE ECOSENSE LOGO, RISE, TROV, SLIM COVE AND ECOSPEC ARE REGISTERED TRADEMARKS OF ECOSENSE LIGHTING INC.

FREEDOM TO CREATE™